

Investor Presentation

NOK 520 million Equity Offering

16 May 2018

Important information

This draft presentation dated 14 May 2018 (the "Presentation") is subject to completion or amendment (which may be material) without notice. Prospective investors should note that the definitive terms of the transactions described in this draft investor presentation will be described in the final version of the investor presentation.

The Presentation has been prepared and produced by Hunter Group ASA (the "Company" or "HUNT"), solely for use in its dialogue with possible investors in a contemplated Equity Offering of new shares by the Company (the "New Shares") to Norwegian investors, international institutional investors and professional investors and other investors in such other jurisdictions as are permitted or catered for by exemption rules under applicable securities laws (the "Equity Offering") and may not be reproduced or redistributed, in whole or in part, to any other person. This Presentation is for information purposes only and does not in itself constitute an offer to sell or a solicitation of an offer to buy any of the securities described herein.

To the best of the knowledge of the Company, its officers and directors, the information contained in this Presentation is in all material respect in accordance with the facts as of the date hereof and contains no material omissions likely to affect its importance. Please note that no representation of warranty (express or implied) is made as to, and no reliance should be placed on, any forward looking statements, including projections, estimates, targets and opinions, contained herein. To the extent permitted by law, the Company, its parent or subsidiary undertakings, Clarksons Platou Securities AS and Pareto Securities AS (the "Managers") or any such person's officers, directors, or employees disclaim all liability whatsoever arising directly or indirectly from the use of this Presentation.

This Presentation contains certain forward-looking statements relating to the business, financial performance and results of the Company and/or the industry in which it operates. Forward-looking statements concern future circumstances, not historical facts and are sometimes identified by the words "believes", expects", "predicts", "projects", "projects", "projects", "projects", "projects", "projects", "anticipates", "atrigets", and similar expressions. The forward-looking statements contained in this Presentation (including assumptions, opinions and views of the Company or opinions cited from third party sources) are subject to risks, uncertainties and other factors that may cause actual events to differ materially from any anticipated development. None of the Company, any of its parent or subsidiary undertakings, the managers or any such person's officers, directors, or employees provides any assurance that the assumptions underlying such forward-looking statements are free from errors, nor does any of them accept any responsibility for the future accuracy of the opinions expressed in this Presentation or the actual occurrence of the forecasted developments described herein. If at any time prior to the pricing and application for the New Shares an event occurs which the Company, based on its knowledge, reasonably expect would affect the assessment of the New Shares, or as a result of which this Presentation would be misleading, include any untrue statement of any material fact necessary to make the statements therein, the Company will promptly notify in sufficient detail, through the managers, the potential applicants of the New Shares.

The Presentation contains information obtained from third parties. Such information has been accurately reproduced and, as far as the Company is aware of and able to ascertain from the information published by that third party, no facts have been omitted that would render the reproduced information to be inaccurate or misleading in any material respect.

AN INVESTMENT IN THE COMPANY INVOLVES RISK. SEVERAL FACTORS COULD CAUSE THE ACTUAL RESULTS, PERFORMANCE OR ACHIEVEMENTS OF THE COMPANY TO BE MATERIALLY DIFFERENT FROM ANY FUTURE RESULTS, PERFORMANCE OR ACHIEVEMENTS THAT MAY BE PREDICTED OR IMPLIED BY STATEMENTS AND INFORMATION IN THIS PRESENTATION, INCLUDING, BUT NOT LIMITED TO, RISKS OR UNCERTAINTIES ASSOCIATED WITH THE COMPANY'S BUSINESS, DEVELOPMENT, GROWTH MANAGEMENT, FINANCING, MARKET ACCEPTANCE AND RELATIONS WITH CUSTOMERS AND, MORE GENERALLY, ECONOMIC AND BUSINESS CONDITIONS, CHANGES IN DOMESTIC AND FOREIGN LAWS AND REGULATIONS, TAXES, CHANGES IN COMPETITION AND PRICING ENVIRONMENTS, FLUCTUATIONS IN CURRENCY EXCHANGE AND INTEREST RATES AND OTHER FACTORS. SHOULD ONE OR MORE OF THESE RISKS OR UNCERTAINTIES MATERIALISE, OR SHOULD UNDERLYING ASSUMPTIONS PROVE INCORRECT, THE ACTUAL RESULTS OF THE COMPANY MAY VARY MATERIALLY FROM THOSE FORECASTED IN THIS PRESENTATION.

By attending or receiving this Presentation recipients acknowledge that they will be solely responsible for their own assessment of the Company and its shares as an investment and that they will conduct their own analysis and be solely responsible for forming their own view of the potential future performance of the Company and its business.

The distribution of this Presentation may, in certain jurisdictions, be restricted by law. Persons in possession of this Presentation are required to inform themselves about and to observe any such restrictions. No action has been taken or will be taken in any jurisdiction by the Company or the managers that would permit the possession or distribution of any documents or any amendment or supplement thereto (including but not limited to this Presentation) in any country or jurisdiction where specific action for that purpose is required.

In relation to the United States and U.S. Persons, this Presentation is strictly confidential and is being furnished to investors solely in reliance on applicable exemptions from the registration requirements under the U.S. Securities Act of 1933, as amended (the "US Securities Act"). The shares of the Company have not and will not be registered under the U.S. Securities Act or any state securities law and may not be offered or sold within the United States unless an exemption from the registration requirements of the U.S. Securities Act is available. Accordingly, any offer or sale of shares in the Company will only be offered or sold (i) within the United States to Qualified Institutional Buyers ("QIBS") in a Equity Offering transaction not involving a public offering and (ii) outside the United States in offshore transactions in accordance with Regulations S of the U.S. Securities Act. Neither the U.S. Securities and Exchange Commission, nor any other U.S. authority, has approved this Presentation.

This Presentation is being communicated in the United Kingdom to persons who have professional experience, knowledge and expertise in matters relating to investments and who are "investment professionals" for the purposes of article 19(5) of the Financial Services and Markets Act 2000 (Financial Promotion) Order 2005 and only in circumstances where, in accordance with section 86(1) of the Financial and Services Markets Act 2000 (Financial Promotion) Order 2005 and only in circumstances where, in accordance with section 86(1) of the Financial and Services Markets Act 2000 (FisMA"), the requirement to provide an approved prospectus in accordance with the requirement under section 85 FSMA does not apply. Consequently, investors understand that the shares to be issued in the Equity Offering may be offered only to "qualified investors" for the purposes of sections 86(1) and 86(7) FSMA, or to a limited number of UK investors, or only where minima are placed on the consideration or denomination of securities that can be made available (all such persons being referred to as "relevant persons").

The contents of this Presentation shall not be construed as legal, business, or tax advice. Each reader of this Presentation should consult its own legal, business or tax advisor as to legal, business or tax advice. If you are in doubt about the contents of this Presentation, you should consult your stockbroker, bank managers, lawyer, accountant, or other professional adviser.

This Presentation speaks as of 16 May 2018. Neither the delivery of this Presentation nor any further discussions by the Company or the managers with any of the recipients shall, under any circumstances, create any implication that there has been no change in the affairs of the Company since such date.

This Presentation shall be governed by Norwegian law. Any dispute arising in respect of this Presentation is subject to the exclusive jurisdiction of the Norwegian courts with the Oslo City Court as exclusive legal venue.



Risk factors (1/3)

Investing in the Company involves inherent risks. Prospective investors should consider, among other things, the risk factors set out below before making an investment decision. The risks described below are not the only ones facing the Company. Additional risks not presently known to the Company or that the Company currently deems immaterial may also impair the Company's business operations and adversely affect the price of the Company's shares and ability to service its debt. If any of the following risks actually occur, the Company's business, financial position and operating results could be materially and adversely affected. A prospective investor should consider carefully the factors set forth below, and elsewhere in the Presentation, and should consult his or her own expert advisors as to the suitability of an investment in the shares of the Company. An investment in the New Shares is suitable only for investors who understand the risk factors associated with this type of investment and who can afford a loss of all or part of the investment.

RISKS RELATED TO THE COMPANY AND THE INDUSTRY IN WHICH IT OPERATES

Derivative investment risks

• The business activity of the Company going forward will primarily include investments in crude tanker assets. The Company has ENTERED INTO "BACK-TO-BACK" AGREEMENTS WITH APOLLO ASSET LTD. FOR TRANSFER OF NEWBUILDING CONTRACTS FOR FOUR (4) Very Large Crude Carriers (VLCC's)., with expected delivery between 3Q 2019 and 2Q 2020. IN ADDITION, APOLLO ASSET LTD. HAS, ON BEHALF OF THE COMPANY, UNDER THE TERMS AS SET OUT IN THE ASSET TRANSFER AGREEMENT AND NOVATION AGREEMENT, DECLARED OPTIONS FOR ADDITIONAL THREE (3) VLCC'S. The Company has both direct and indirect exposure in the mentioned markets and direct and derivative risks related to the operation and performance of the vessels and companies the Company has invested in. There can be no assurance that the investments of the Company will provide a positive return and the investments of the Company may, in a worst-case scenario, be lost in their entirety.

Key personnel and investment philosophy risk

• Investing in the Company, may be seen as an investment in the competences of its employees and the investment philosophy, investment process and risk management of the Company. There is therefore a risk that key personnel may leave the Company and / or that the board of directors determines that the Company shall change its investment philosophy, investment process and risk management procedures.

Economic developments

• The general development of and prospective future of the economy, and in particular the oil and offshore industry, may affect the profitability of the companies the Company has invested in. Negative economic developments may lead to a downturn in the future prospects of the companies and sectors the Company has invested in, and may also make it more difficult to raise equity or loan capital which may affect the operations of the Company. These risks may lead to a loss of whole or parts of the Company's investments in such companies.

The Newbuild Transaction may not be implemented until the delivery of the VLCCs

• If the builder (Daewoo Shipbuilding Marine Engineering Co. Ltd) and issuer of the refund guarantees (KEXIM) delay in consenting or refuse to consent to the novation, the Group may not have any direct contractual rights under the Shipbuilding Contracts or the Refund Guarantees and it will rely on Apollo Asset Ltd. as an intermediary for all communications. This exposes the Group to a risk that Apollo Asset Ltd. does not comply with its contractual obligations to the Group to ensure timely transmission of information and payments. Should novation not have taken place prior to the delivery date of a VLCC, arrangements will then be made for the Group to finance the delivery instalment due on delivery of the VLCC and secure that title to the delivered VLCC vests in a Group company on each respective delivery date.

Risks of delays or defaults by the shippard in the construction, and risks related to development

• Vessel construction projects are generally subject to risks of delay that are inherent in any large construction project, and may be caused by numerous factors, including shortages of equipment, materials or skilled labor; unscheduled delays in the delivery of ordered materials and equipment or shipyard construction; failure of equipment to meet quality and/or performance standards; financial or operating difficulties experienced by suppliers or the builder; HSE accidents or other safety issues; disputes between the Group and the builder and/or suppliers; unanticipated actual or purported change orders; inability to obtain required permits or approvals from class, flag state or other regulatory authorities; design or engineering changes and work stoppages and other labor disputes, adverse weather conditions or any other events of force majeure. The deployment of new vessels and the repair and maintenance of the vessels are complex processes and involve risks similar to those encountered in other large and sophisticated construction, repair and maintenance projects.



Risk factors (2/3)

FINANCIAL RISK

Interest rate and currency fluctuations

- The Company will be exposed to risks due to fluctuations in interest and currency exchange rates and may attempt to minimize these risks by implementing hedging arrangements as appropriate, but will not be able to avoid these risks.
- Financial reporting, including income and expenses, of the Company are primarily in NOK. Currency fluctuations may influence the value of the Company's shares.

Borrowing and leverage

• The Company currently have NOK 18.7 million in interest bearing debt. Furthermore, the Company may finance its investments through debt. Borrowings and leverage normally generate interest costs which may cause significant negative impact to the Company's financial accounts. Repayment of debt may be challenging and cause the Company to enter into bankruptcy proceedings.

Existing financing risk

• As of the date of this Presentation, the Company has NOK 18.7 million in interest bearing debt. Potential debt facilities impose debt service obligations and significant operating and financial restrictions on the Company, which may prevent the Company from capitalizing on business opportunities or adversely affect the Company's ability to operate its business. Any new sources of financing are subject to conditions in the credit market, which are currently volatile. There can be no assurance that the Company will be able to procure new financing or that the terms of any new financing will be favourable. If the Company is unable to procure new financing or the terms of any new financing is less favourable, the results of operations or financial condition could adversely be affected and there could also be a risk that the Company is forced to enter into bankruptcy proceedings.

Tax risk

- The Group's tax liabilities could increase as a result of adverse tax audits, inquiries or settlements.
- The Group's tax liabilities could increase due to operations in different countries with changing tax laws and regimes.

RISK IN CONNECTION WITH THE COMPANY'S SHARES

Investment and trading risks

- Any investment in the Company's shares is associated with an element of risk. The Company operates in a market featuring open and fierce competition, and a number of factors outside the Company's control may affect its performance.
- The trading price of the Company's shares could fluctuate significantly in response to quarterly variations in operating results, adverse business developments, interest rates, changes in financial estimates, or a variety of other factors outside the control of the company. Shareholders outside of Norway are also subject to exchange rate risk.
- The Company's shares are not registered under US securities laws and the Company does not expect to do so in the future. The shares may not be offered or sold in the United States or to US residents, unless an exemption from the applicable registration requirements is available or the offer or sale of the shares occurs in connection with a transaction that is not subject to these provisions.
- Beneficial owners of shares that are registered in a nominee account or otherwise through a nominee arrangement (such as through brokers, dealers or other third parties) will not be able to vote for such shares unless (a) their ownership is re-registered in their names in the VPS, as the branch register, prior to the Company's general meetings (i.e. the registered nominee holder transfers legal ownership to the beneficial owner), or (b) the registered nominee holder grants a proxy to such beneficial owner. Any persons that hold their shares through a nominee arrangement should consult with the nominee to ensure that any shares beneficially held are voted in the manner desired by such beneficial owner.



Risk factors (3/3)

RISKS RELATED TO THE TANKER MARKET

Downturn in crude tanker market

• The tanker market in which VLCC's operates is currently experiencing a downturn. The market for VLCC vessels is characterized by supply far exceeding demand. As a consequence of low fleet utilization and rates achieved, many VLCC vessels have generated revenue below operating expenses. If the downturn in the market continues, this will have a material adverse effect on VLCC's business, financial condition, results of operation and cash flow.

Fluctuating value of the fleet

• The value of the vessels may fluctuate with market conditions. Any downturn in the market could have a material adverse effect on VLCC's asset value. In such a case, sales of VLCC's assets could be forced at prices that may represent a potential loss of value.

Dependence on activity in the offshore oil and gas industry

• VLCC's business, results of operations, financial condition, and ability to pay dividends depend on the level of activity in the tanker industry, which is significantly affected by, among other things, volatile oil and gas prices.

VLCC may be unable to attract a sufficient number of customers

• VLCC's may in the future not be able to attract a sufficient number of customers to generate adequate revenues to cover its operating expenses and / or service its debts. Inability to attract a sufficient number of customers may have a material adverse effect on VLCC's business, results of operations, financial condition and prospects.



Investment highlights

"In the money" newbuilding contracts

- 7x high spec VLCC's with scrubbers installed, secured from DSME at "yesterdays prices" and 1+1+1 option for additional VLCC newbuilds
 - 3x firm VLCCs secured at USD 82.5m each (USD 85.2 incl. scrubber) and 4x firm VLCC vessel secured at USD 82.8m each (USD 85.5 incl. scrubber)
 - 3x options VLCCs secured at USD 89.3m each (USD 92.0 incl. scrubber)
- Korean yards currently quote VLCC newbuilds at USD 89m ex. scrubbers—implying an 8% uplift on firm vessels asset value and 19% uplift on equity, assuming 60% gearing, from day 1

US crude production supporting tanker demand

- Global oil production set to accelerate supported by strong growth in US shale exports, adding to tonne miles
- Record low orderbooks and fleet growth slowing sharply YoY fleet growth for VLCC down to 1.4%
- Upside pressure on historical low asset values VLCC newbuilding prices at 14 year low values

IMO 2020 compliant tonnage

- From January 1 2020, the International Maritime Organization (IMO) has decided that the maximum allowed sulphur content will be 0.5%. Currently, heavy fuel oil has an average sulphur content of 2.45% (and max 3.5%)
- The new regulations will cause a switch out of high sulphur fuel oil (HFO) and into middle distillate gasoil (MDO), creating an expected large spread between HFO and MDO
- From September 2019, all vessels that undergoes drydocking must install ballast water treatment systems to be compliant with regulations

Highly attractive economics

- A return to average historical newbuilding values and current construction cost could provide 2x returns for investors
- Significant yield potential even with modest spot rate recovery, before considering likely fuel spread in 2020
 - FCFE-yield of 13% if spot rates recover to 5 year averages
 - FCFE-yield of 19% if spot rates recover to 2016 averages
 - FCFE-yield of 40% if spot rates recover to 2015 averages

Source: Clarkson Research Services Limited, Shipping Intelligence Network



Agenda

- I. Transaction overview
- II. Company overview
- III. Investment case
- IV. Appendix



Transaction summary

Private Placement:	 Private Placement of common shares (the "Offer Shares") with target gross proceeds of approximately NOK 520 million.
Offer price:	To be determined through an accelerated bookbuilding process. The shares will not entitle the resolved PIK dividend of shares in Dwellop AS.
Share capital and Shares outstanding:	 Company's current share capital is NOK 257,697,516.29, represented by 206,18,013 shares with a par value of NOK 1.25, of which 131,158,013 shares are listed on Oslo Axess. 75,000,000 of the shares, which were resolved to be issued in the Company's EGM held on 9 May 2018, will incur a separate ISIN pending approval of the Prospectus.
Listing and ticker:	The Company's issued shares are listed on Oslo Axess with ticker HUNT with ISIN NO0010283211.
Use of proceeds:	The Company intends to use the net proceeds from the Offering: to finance the second instalment of 4 newbuilding contracts for VLCC vessels for future instalments on 7 VLCC newbuilding contracts for general corporate purposes
Participation from main shareholders:	 Apollo Asset Ltd and certain other existing shareholders have pre-committed to participate with NOK 175 million in the contemplated Private Placement.
Lockup:	The Board of Directors, Executive Management and largest shareholder(s) have committed to a lock-up not to sell any of its own shares (including any shares potentially allocated in this Private Placement) for a period of 6 months from the completion of the Private Placement
Application period:	 Start application period: 16 May 2018 at 16:30 CET. End application period: 18 May 2018 at 08:00 CET. The Company may at its own discretion extend the application period at any time and for any reason on short notice.
Closing conditions:	 Completion of the Offering is conditional upon execution of all required corporate resolutions by the Board of the Company, approval of the Offering in an Extraordinary General Meeting and registration of the increased share capital of the Company in the Norwegian Register of Business Enterprises. Further, the listing of the Offer Shares are conditional upon a listing prospectus being published by the Company, which is expected approved end June 2018.

Minimum and maximum application	Minimum order equal to the NOK equivalent of EUR 100,000.				
	Notification of conditional allocation :	On or about 18 May 2018			
	Call for EGM:	On or about 18 May 2018			
Allocation, settlement	EGM:	On or about 8 June 2018			
and trading:	Payment Date:	On or about 11 June 2018			
	Delivery Date:	On or about 13 June 2018, on separate ISIN			
	Listing of new shares on Oslo Axess:	On or about end of June 2018 after publication of prospectus			
Allocation criteria:	The allocation will be made at the sole discretion of the Company's Board. The Board will focus on criteria such as (but not limited to) existing ownership, timeliness of the order, relative order size, sector knowledge, investment history, perceived investor quality and investment horizon.				
Documentation:	This Investor Presentation, application agreement and term sheet, all dated 16 May 2018.				
Selling restrictions:	The Private Placement is directed towards investors subject to applicable exemptions from relevant prospectus requirements, (i) outside the United States in reliance on Regulation S under the US Securities Act of 1933 (the "US Securities Act") and (ii) in the United States to "qualified institutional buyers" ("QIBs") as defined in Rule 144A under the US Securities Act as well as to major U.S. institutional investors under SEC Rule 15a-6 to the United States Exchange Act of 1934.				
Subsequent Offering:	The Company may propose to carry out a subsequent share offering of new common shares in the Company (the "Subsequent Offering") directed at eligible shareholders in the Company as of 16 May 2018, as registered in the Norwegian Central Securities Depositary (Nw. Verdipapirsentralen) (the "VPS") as of 22 May 2018, who were not allocated Offer Shares in the Private Placement. Eligible shareholders will receive non-tradable subscription rights which will make them eligible to participate in the Subsequent Offering.				
Managers:	Clarksons Platou Securities AS Pareto Securities AS, DNB Markets and Fearnley Securities.				
Selling agent:	Clarksons Platou Project Sales AS.				

Note: Please refer to the Application Agreement and Term Sheet dated 16 May 2018 for further details



Sources and uses

USDm	NOKm	%
65.0	520.0	100 %
21.9	175.0	34 %
43.1	345.0	66 %
65.0	520.0	
	65.0 21.9 43.1	65.0 520.0 21.9 175.0 43.1 345.0

Uses	USDm	NOKm	%
Second instalment on 4 firm contracts (10%x4)	34.1	272.9	52 %
Future instalments on newbuilding contracts	26.7	213.8	41 %
Yard supervision fee	1.3	10.1	2 %
General corporate purposes	2.9	23.2	5 %
Total uses	65.0	520.0	100 %

Comments

Sources:

- Total equity raise of approximately NOK 520m
 - Apollo Asset Ltd have pre-committed to participate with NOK 100m Private Placement
 - Other close associates of Apollo Asset Ltd have precommitted to participate with NOK 75m
 - New and existing investors to subscribe for and be allocated shares corresponding to approximately NOK 345m

Uses:

- Finance the second 10% instalments 4x firm newbuilding contracts equivalent to NOK 272.9m
- Finance upcoming 10% instalments on all firm newbuilding contracts
- Yard supervision fee of USD 180,000 per vessel to V. Ships, equivalent to NOK 10.1m for all firm newbuilding contracts
- General corporate purposes and transaction costs

Post transaction, the company will not have any capital expenditures until late 2Q 2019

Note: USD/NOK 8.00



Overview of newbuilding contracts and options

Firm contracts						
# Firm contracts	Contract amount (USDm)	Scrubber (USDm)	Total contract (USDm)	Delivery		
1	82.5	2.7	85.2	Oct./Nov. 2019		
2	82.5	2.7	85.2	Oct./Nov. 2019		
3	82.5	2.7	85.2	Dec. 2019		
4	82.8	2.7	85.5	Dec. 2019		
5	82.8	2.7	85.5	Q2 2020		
6	82.8	2.7	85.5	Q2 2020		
7	82.8	2.7	85.5	Q3 2020		
Total	578.7	18.9	597.6			

Options						
# of Options	Contract amount (USDm)			Delivery		
1	89.3	2.7	92.0	1H 2021		
2	89.3	2.7	92.0	1H 2021		
3	89.3	2.7	92.0	1H 2021		
Total	267.9	8.1	276.0			

- Expiry date for exercising option vessels towards the Shipyard is 15 August 2018
- Additional costs: USD 180,000 per vessel in supervision fees to V.Ships

Total firm contracts = USD 598m, total options = USD 276m. Total contract price = USD 874m

Source: Company Filings



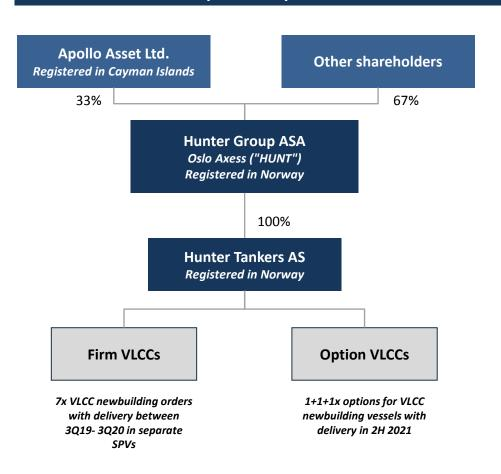
Agenda

- I. Transaction overview
- II. Company overview
- III. Investment case
- IV. Appendix



Company overview

Pre-transaction simplified corporate structure and ownership



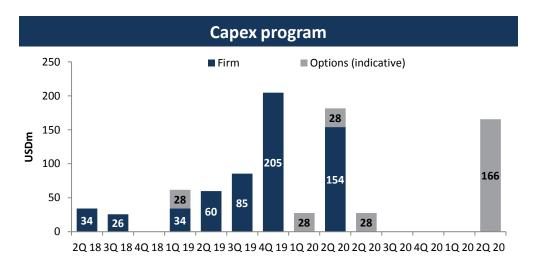
Comments

- On 25 April 2018 Hunter entered into an agreement with Apollo Asset Ltd. to acquire 4x firm VLCC newbuilding contracts and 3x options for VLCC newbuildings at cost
- On 11 May 2018, the Company announced that it had declared the 3x options and acquired an additional 3x options for VLCC vessels with identical technical specifications
- Apollo Asset Ltd. controls 33% of the common shares and voting rights in the Company today



Instalment profile and delivery schedule

	Delivery schedule															
	Yard				201	8		2	019			2	020		2	021
Ship	Price (USDm)	Delivery	Status	Q2	Q3	Q4	Q1	Q2	Q3	Q4	Q1	Q2	Q3	Q4	Q1	Q2
No. 1	82.5	Oct/Nov'19	On order													
No. 2	82.5	Oct/Nov'19	On order													
No. 3	82.5	Dec'19	On order													
No. 4	82.8	Dec'19	On order													
No. 5	82.8	Q2'20	On order													
No. 6	82.8	Q2'20	On order													
No. 7	82.8	Q2'20	On order													
No. 8	89.3	H1'21	Option													
No. 9	89.3	H1'21	Option													
No. 10	89.3	H1'21	Option													



Comments

- The Company consists purely of 7x firm VLCC newbuilding contracts, options for 3x additional VLCC newbuilds and pro-forma cash of USD 57m. As of today, Apollo Asset Ltd. is the obligor towards the builder.
- All vessels will be equipped with scrubbers at an additional cost of ~USD 2.7m
- Vessels on firm order are expected to be delivered between Q3 2019 and Q2 2020, in time for the new IMO II regime where ship-owners either must equip vessels with scrubbers or use marine gas oil (MGO)
- All option vessels to be delivered in H1 2021
- Post transaction, HUNT will not have any capital expenditures until late 2Q 2019

Source: Company Filings, Clarkson Research Services Limited, Pareto Securities AS



Details on Newbuilding specifications

Main particulars	
Builder	DSME
LOA	336.0m
LBP	330.0m
Builder	60.0m
D	29.5m
Td	20.5m
Ts	21.6m
DWT at Td	279,850
DWT at TS	299,550
Service speed	14.8 knots
Cruising range	~31,700 Nmiles
Energy saving device	DSME duct
Class	LR, +100A1, Double Hull Oil Tanker, CSR, ESP, ShipRight (ACS(B, C), CM), *IWS, LI, DSPM4, +LMC, IGS, UMS, NAV1, with the descriptive notes COW(LR), ShipRight (BWMP(T), VECS, SCM, IHM)
Flag	Marshall Islands
Crew	30 persons + 6 Suez crew

Tank capacity	
Cargo tanks incl. slop tanks	~340,000 m3
Water ballast tanks	~92,000 m3
Heavy fuel oil tanks	~6,500 m3
Diesel oil tanks	~700 m3
Fresh water tanks	~600 m3

Main engine	
Туре	B&W 7G80ME-C9.5 x1 set (Derated)
MCR	24,510 kW x 66.4 rpm
NCR	17,160 kW x 59.0 rpm
DFOC	~62.9 MT/day

IMO Nox tier III application			
Main engine	LP SCR		
Diesel G.E	SCR		

Hull structure	
Steel material	Normal strength steel and higher strength steel portion of ~62%
Design fatigue life	25 years for longitudinal stiffener's connections to transverse webs/bulkheads in cargo area

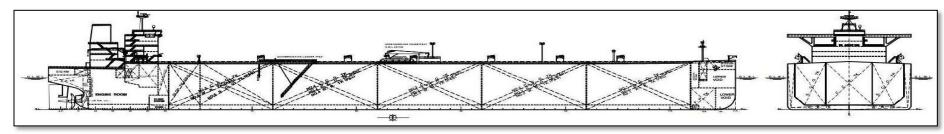
Painting	
W.B. tanks	2 x Epoxy anti corrosive, 320 mic. (IMO PSPC-WBT)
Cargo Tanks	2x Epoxy anti corrosive, 320 mic. (deckhead & tank bottom as per IMO PSPC-COT)
Underwater	Tin free self-polishing anti-fouling paint (Lifetime 60 months)

Cargo and ballast system	
Cargo pump	3 x 5,500 m3/h x 150 mTH
Cargo stripping pump	1 x 400 m3/h x 150 mTH
Cargo stripping eductor	2 x 750 m3/h
Inert gas system	1 x Flue gas system
Tank cleaning heater	None
Water ballast pump	2 x 3,000 m3/h x 40 mTH (1 x Elec. Motor driven, 1 x Steam turbine driven)
Tank cleaning heater	2 x 3,000 m3/h, Electrolysis

Deck machinery	
Steering	1 x Elhyd., 2 ram-4 cyl. type
Deck machinery	Elhyd. high pressure type
Provision crane	2 x Elhyd., luffing jib type, 10.0 tons(SWL) for port side 3.0 tons (SWL) for stbd. side

Steam generation	
Aux. boiler	2 x 45,000 kg/h x 20 bar g.
Donkey boiler	1 x 3,000 kg/h x 6 bar g.
Exh. gas economizer	1 x 1,400 kg/h x 6 bar g.

3 x 1,460 kW, AC 450 V, 60 Hz
1 x 350 kW, AC 450 V, 60 Hz



Source: DSME



Agenda

- I. Transaction overview
- II. Company overview
- III. Investment case
- IV. Appendix



IMO 2020 regulations - What are the options?

Low sulphur fuel oil (MGO)

Pros:

- Limited investment
- Likely to be the preferred alternative for ship-owners, which will result in higher availability of MGO in ports

Cons:

- Higher fuel oil cost and uncertainties as to who will carry the extra transportation cost (ship-owner, charterer or consumer)
- Requires storage tanks for MGO/MDO fuel, and most likely modifications to the fuel oil system
- May create operational issues due to low viscosity of fuel
- Blends are more sensitive to storage, handling and compatibility
- Future cost of low sulphur fuel; spread versus HFO

Scrubber (HFO)

Pros:

- Unchanged fuel oil cost ship-owners can continue to run on HFO!
- Reduces particulate matter as well as SOx
- Will the market provide you with freight rates to recover your investment?
- Various types and models
- Forward price December 2020 cost USD 120 lower than current spot price of USD 390 per ton

Cons:

- Large installation required to existing exhaust gas system
- Relatively large investment (USD 2-10m)
- 1.5-2% fuel penalty
- Requires space for scrubber, supporting systems, integration in ships power mgmt system and monitoring
- · Cost of handling sludge

LNG fuel

Pros:

- Can reach Tier III performance
- Positive impact on EEDI

Cons:

- You need gas or dual/tri-fuel engines,
 LNG tanks, booster pumps, double-walled piping etc.
- Large investment (USD 3-15m), likely alternative for large container vessels, but too expensive for bulkers and tankers
- Somewhat higher maintenance cost likely
- Loss of cargo space?
- Limited LNG infrastructure and regional difference in price
- Uncertainties on future cost of LNG

Scrubber is the preferred alternative for VLCC newbuildings today

Source: DNV GL. Clarkson Research Services Limited



VLCC newbuilding case - Scrubbers or marine gas oil?

Background

- From January 1, 2020, the International Maritime Organization (IMO) has
 decided that the maximum allowed sulphur content will be 0.5%. Currently,
 heavy fuel oil has an average sulphur content of 2.45% (and max 3.5%)
- The new regulations will cause a switch out of high sulphur fuel oil (HFO) and into middle distillate gasoil (MDO), creating an expected large spread between HFO and MDO
- Less than 2,000 ship is likely to have installed scrubber by 2020 due to lack of capacity from scrubber suppliers
- I.e. less than 0.3% of the world cargo fleet (which per April 2018 is 59,378 ships) is likely to be able to burn HFO from 2020. The rest will have to switch to middle distillates or hybrid fuels

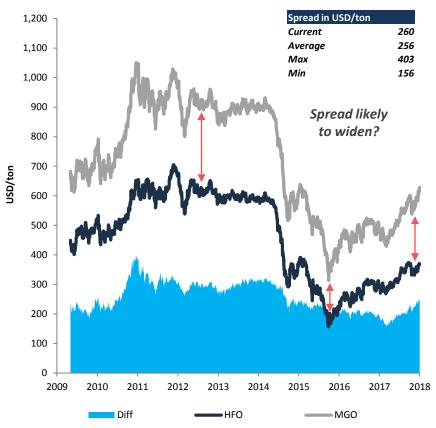
VLCC case: Scrubber vs MGO Scrubber cost Newb Retrofit 5 20 15 10 Depr. over yrs Investment - USDm 2.7 5.0 5.0 5.0 WACC 7 % Capex USD/day 653 1,406 1,823 3,122 Opex* USD/day 1,260 1,260 1,260 1,260 Cost USD/day 1.913 2.666 3.083 4.382

MGO cost

WIGO COSC				
Spread HFO/MGO	200	300	400	500
Extra fuel cost**	8,990	13,486	17,981	22,476

^{** 59} ton/d (non-eco) less 5% more energy in MGO, 80% seatime

Bunkers (HFO) vs gas oil (MGO) in Singapore/Europe



12th generic futures

Assuming availability of bunkers after 2020, the economic case for scrubbers looks highly attractive

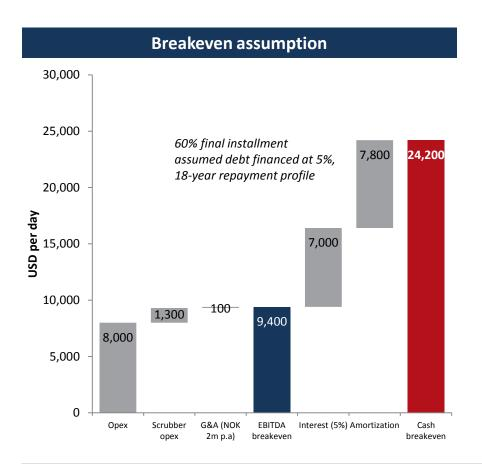
Source: Clarkson Research Services Limited

Note: 12 month generic futures for HFO (Singapore) and MGO (Europe)

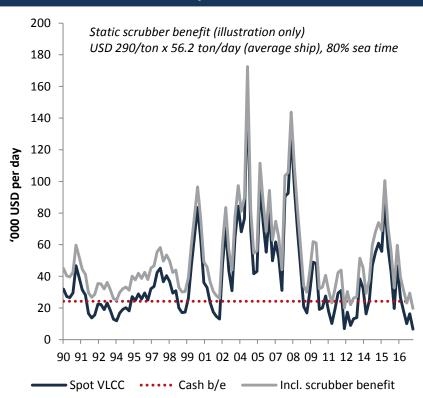


^{*} Opex USD20-50/ton fuel, 45 ton/day (eco), 80% seatime

Breakeven vs. historical VLCC rates



Historical VLCC rates + potential scrubber benefit

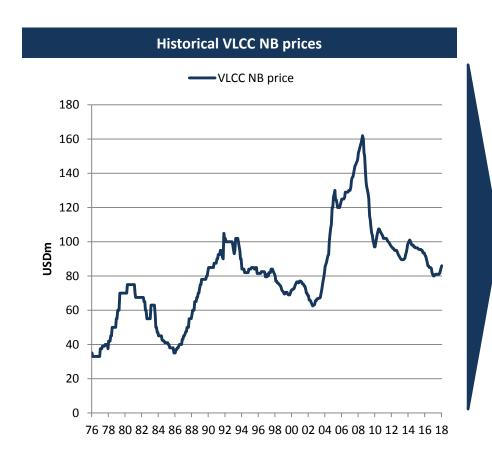


If owners get full benefit from scrubber at current prices, historical rates always above cash b/e

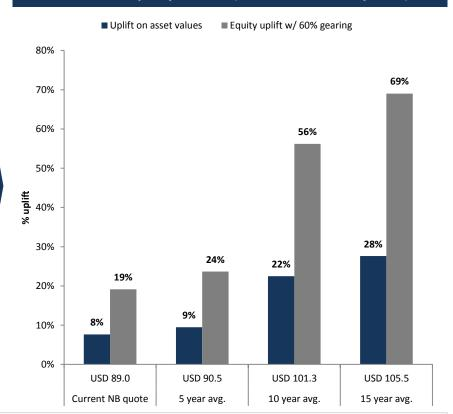
Source: Clarkson Research Services Limited



Lowest yard price since 2004



Asset value uplift potential (4 firm vessels + 3 options)



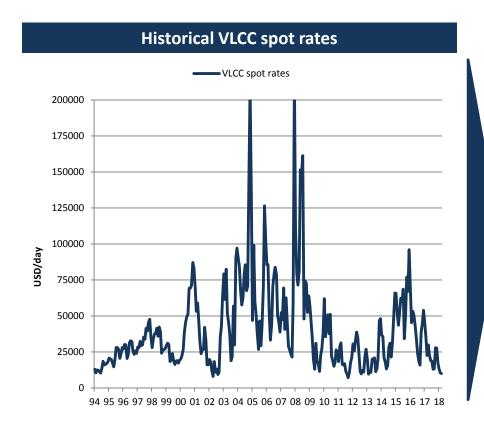
Newbuilding contracts already 8% "in the money", implying an equity uplift of 19% to current NB prices

Source: Clarkson Research Services Limited, Shipping Intelligence Network

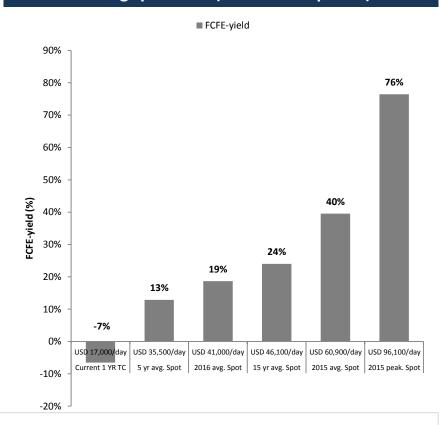
Note: Uplift on asset values/equity basis average cost price of USD 82.67 newbuilding cost, excluding scrubber cost of USD 2.7m



Yield potential



Earnings potential (4 firm + 3x options)

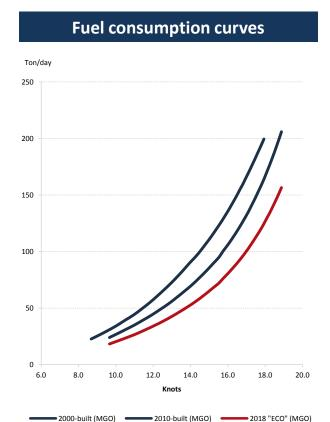


Significant yield potential even with modest spot rate recovery, before considering likely fuel spread in 2020

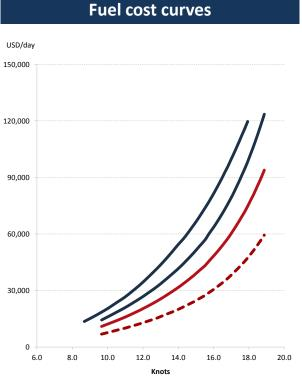
Source: Clarkson Research Services Limited, Shipping Intelligence Network
Assumptions: Opex: USD 8,000/day, G&A USD 100/day, Utilization: 98.6%, LTV of 60%, Amortization profile of 18 years, Fixed interest cost of 5% p.a



Modern ECO vessel a significant fuel saver for charterers



 ECO 2018-built VLCC vessels are significantly more fuel efficient than older tonnage



 Comparing against a 2010-built VLCC vessel, Hunter will have a daily fuel savings of ~USD 20,000/day at 14 knots

2000-built (MGO)

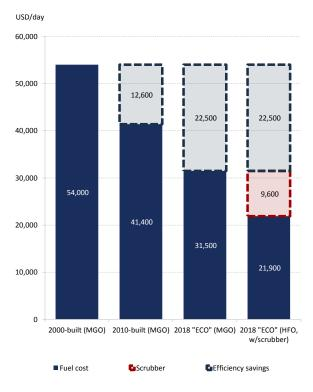
2018 "ECO" (MGO)

 Assumes USD 380/t HFO, USD 220/t MGOpremium and USD 2,000/day in scrubber costs

2010-built (MGO)

2018 "ECO" (HFO, w/scrubber)

Fuel savings at ~14 knots



- This equals USD ~51m/year in cost savings for a fleet of 7x VLCCs
- A USD 440/t MGO-premium takes this to USD 36,700/day per vessel and USD ~94m/year

Source: Company, Shipping Intelligence Network, Martingale Inc, Pareto Securities Equity Research



Agenda

- I. Transaction overview
- II. Company overview
- III. Investment case
- IV. Appendix



1Q 2018 report – Income statement

Condensed consolidated financial statements for Q1 2018

Consolidated income statement

		Quarters		Year
(Unaudited figures in NOK 1 000)	Note	31.03.2018	31.03.2017	31.12.2017
Revenues				
Revenues		5 790	0	44 043
Total Revenues		5 790	0	44 043
Operating expenses				
Raw matrials and consumables		-1031	360	20 775
Payroll expenses		9 053	2 372	27 493
Depreciation and amortisation expense	3	3 985	4	11 013
Net write-down intangible assets and capitalized grants	3, 9	25 470	0	69 374
Other operating expenses		13 012	2 368	28 411
Capitalised development cost		0	-857	-1915
Total operating expenses		50 490	4 247	155 152
Operating profit (loss)		-44 699	-4 247	-111 108
Interest income		1	424	2 661
Finance income		302	0	2 272
Other financial income		0	0	0
Interest expenses		-224	-51	-715
Other financial expenses		-165	-30	-2 956
Net financial income (loss)		-86	343	1 262
Profit (loss) before taxes		-44 785	-3 904	-109 847
Tax on ordinary result	7	0	-4 337	13 519
Net profit (loss)		-44 785	-8 241	-96 328
Earnings per share		-0,34	-0,02	-0,09
Earnings per share diluted		-0,34	-0,02	-0,09

Source: Company filings



1Q 2018 report – Balance sheet

Note 31.03.2018 31.03.2017 31.12.2017 (Unaudited figures in NOK 1 000) NON-CURRENT ASSETS Research and development 2, 3 16 402 150 018 17 830 Patents and customer relationships 2, 3 17 542 389 18 911 Goodwill 0 58 655 2, 3, 9 33 185 Total intangible assets 95 396 67 129 150 407 Property, plant, equipment & machineries 26 696 18 27 884 **Total tangible assets** 26 696 18 27 884 TOTAL NON-CURRENT ASSETS 93 825 150 425 123 280 CURRENT ASSETS Inventories 29 204 1 20 368 1 Total inventories 29 204 20 368 Accounts receivables 0 15 004 21 073 Other short-term receivables 5 892 1732 4 873 Total current receivables 20 896 1732 25 946 267 333 355 058 279 456 Cash and cash equivalents TOTAL CURRENT ASSETS 317 432 356 790 325 769 TOTAL ASSETS 411 257 507 215 449 049

Equity and Liabilities

(Unaudited figures in NOK 1 000)	Note	31.03.2018	31.03.2017	31.12.2017
EQUITY				
Share capital	4	163 948	139 909	163 948
Share premium	4	508 844	447 776	508 844
Other equity	4	-302 439	-165 308	-257 654
TOTAL EQUITY		370 352	422 378	415 137
LIABILITIES				
Capitalized grants	3	0	81 500	0
Other interest-bearing debt		0	0	11 700
Total non-current liabilities		0	81 500	11 700
Trade creditors		7 570	2 927	8 587
Accrued public charges and indirect taxes		2 153	-209	3 161
Taxes payable		0	0	0
Short-term derivatives		-16	0	24
Debt financial institutions		25 073	0	3 600
Other current liabilities		6 125	621	6 840
Total current liabilities		40 905	3 338	22 212
TOTAL LIABILITIES		40 905	84 838	33 912
TOTAL EQUITY AND LIABILITIES		411 257	507 215	449 049

Source: Company filings



1Q 2018 report – Cash flow statement

Consolidated cash flow statement

		Quar	Year end	
(Unaudited figures in NOK 1 000)	Note	31.03.2018	31.03.2017	31.12.2017
Contribution from operations before tax		-15 106	-4 210	-31 263
Change in accounts receivables and accounts payables		5 052	864	17 101
Change in inventory		-8 836	0	-11 464
Change in other receivables and payables and other		-2 782	-1 470	80
Net cash flow from operating activities		-21 672	-4816	-25 546
Capitalization of development cost		0	-857	-1 915
Investments in property, plant & equipment		0	-386	-3 647
Acquitision of a subsidiary, net of cash acquired	2	0	0	-50 522
Net cash flow from investment activities		0	-1 243	-56 084
Public grants		0	0	1 061
Contribution from industry partners		0	0	0
Interest received		1	424	2 661
Interest paid		-224	-51	-715
Proceeds from borrowings financial institution		9 773	-6 889	-9 554
Capital contribution	4	0	385 368	385 368
Transaction cost capital contribution	2	0	-18 069	-18 069
Net cash flow from financing activities		9 549	360 782	360 751
Total net changes in cash flow		-12 123	354 723	279 121
				•
Cash and cash equivalents beginning of period		279 456	335	335
Cash and cash equivalents end of period		267 333	355 058	279 456

Source: Company filings



Hunter Group ASA

Org. nr. 985 955 107

Munkedamsveien 45, 5th floor 0250 Oslo, Norway +47 975 31 227 info@huntergroup.no

